#### W9DXCC

#### DX UNIVERSITY and NIDXA PERESENT

#### DX'ing FROM the BLACK HOLE 2

#### SESSION FOUR

#### **DIGITAL DX'ing**





## Amateur Radio Digital Modes

The are many digital modes being used currently on the Ham bands. As digital modes relate to DX'ing, the most popular by far are RTTY followed by PSK31.

Because of time considerations my presentation will concentrate on these two digital modes.

Amateur radio has used RTTY for many years but it really took off after WWII. Clinton Desoto mentions systems in 200 Meters and Down (1936).

In the early 1980's new modes began to emerge into today what WB8IMY has described in his 2001 article in QST as "The HF Digital Tower of Babel".







### Amateur Radio Digital Modes

In general digital systems will use an FSK (Frequency Shift Keying)or PSK (Phase Shift Keying) modulation techniques to produce a signal which is then applied to a transmission channel. FSK signals are referred to as AFSK if they are applied to the audio input of an SSB transmitter.

FSK signals are produced by converting the digital data (1's and 0's) into tones that represent the digital levels. FSK systems often occupy more bandwidth than PSK signals and typically do not have as good noise performance (white noise). (Differences on HF are small)

PSK signals are produced by changing the phase of a carrier thus making the phase of the signal represent the 1's and 0's (or change in phase). Typically more complex than FSK systems but are finding use using computer technology.





#### PSK

This is a very narrow band keyboard to keyboard mode specifically designed for spectrum conservation as well lower power operations. PSK has a 3 db advantage over FSK however you still have to turn the transmitter on....

There are several soundcard programs available.

I normally use MMVARI but play with others. MMVARI is freeware and fairly well supported.

#### PSK31

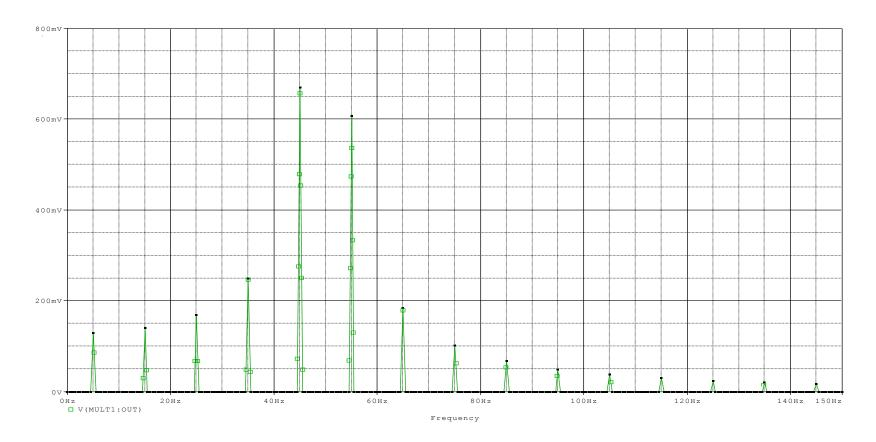
- 1) Very narrow signal less than 100hz
- 2) Easier on transmitter than rtty
- 3) Fairly fast sync
- 4) Can operate in wide rcvr BW







## Frequency Spectrum of PSK signal

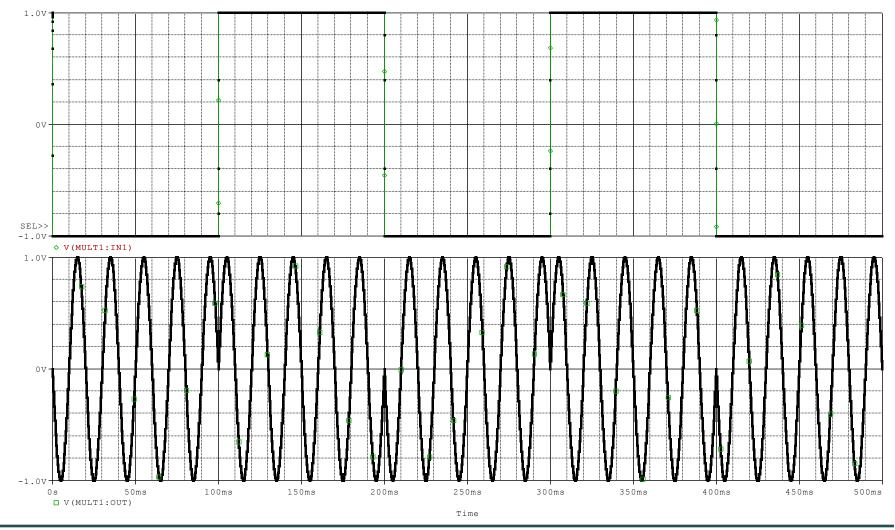


. Note two major tones with sidebands.





### **Example of PSK Modulation**





DX



## RTTY -- AFSK & FSK

Two methods of transmission:
AFSK (Audio Frequency Shift Keying) Inputs audio tones to SSB transmitter via: Mic input, or auxiliary audio input. e.g., Line In

•FSK (Frequency Shift Keying) keys the transmitter just like CW

Note: Receiving is the same in either





## AFSK vs. FSK

#### <u>FSK</u>

- •Direct(like CW keying)
- "Modern" radios
- RTTY (narrow) filtering
- Dial = Mark frequency

• PTT

- •COM FSK keying cable
- No audio level adjust

Less pitfalls

#### <u>AFSK</u>

- Indirect (tones Mic input)
- •Any SSB radio (esp. legacy)
- •SSB (wide) filtering
- Dial = sup. car. frequency

•VOX

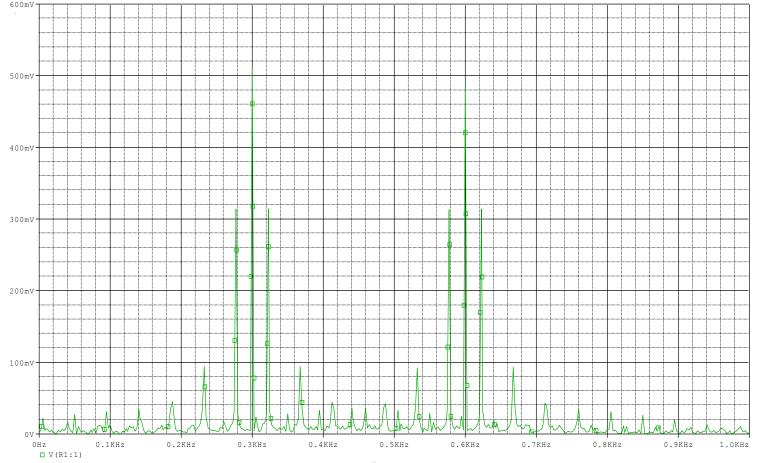
- •Audio cable (same as PSK31)
- •No com port needed
- •NET (automatic TX tone control)
- •Easier hook-up







#### Frequency Spectrum of FSK Signal Note two tones with sideband clusters (170 Hz shift)



Frequency

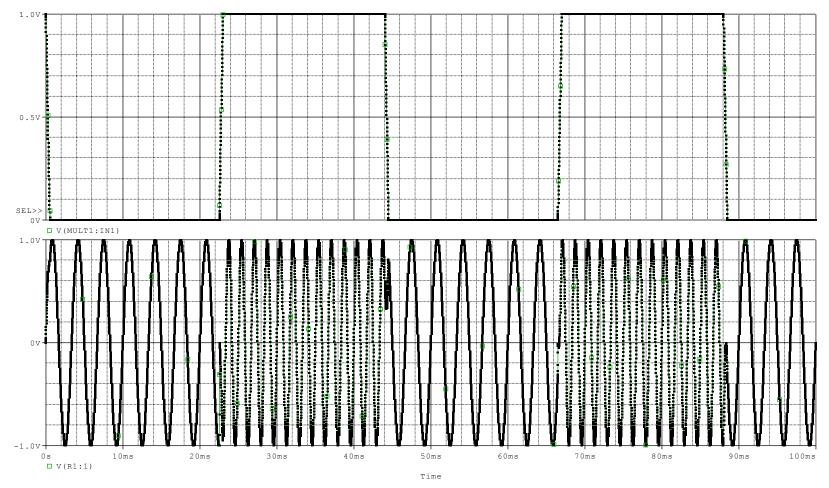






### **Typical FSK Signal**

#### Note two tones in lower trace









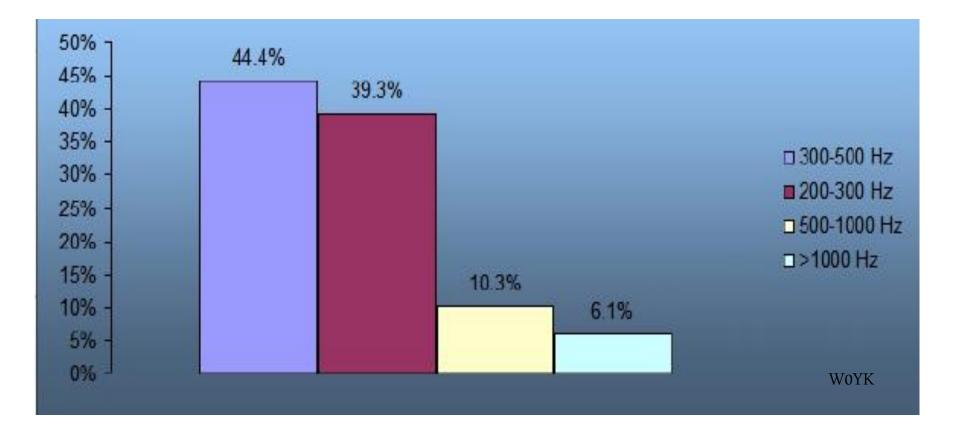
### Your Dial Frequency vs. Cluster Spot

- •RTTY RF is independent of local audio tones and whether LSB or USB is used:
- -The higher RF frequency is the Mark (14090.000 kHz)
- -The lower RF frequency is the Space (14089.830 kHz)
- -The difference between the two is the shift (170 Hz)
- •FSK displays Mark (14090.000 kHz)
- •AFSK displays suppressed carrier which varies with local audio tones and sideband used!
- -For Mark tone of 2125 Hz (Space tone of 2295 Hz):
- •LSB(14092.125 kHz)
- •USB Mark & Space tones reversed (14087.005 kHz)





## 2010 IF Bandwidth Survey







## **Digital Software**

- Many free or inexpensive programs available, downloadable on the Internet.
- Most popular (and free) is MMTTY for RTTY and MMVARI for PSK.

Others include:

- Digipan (PSK31 & PSK63) -- Free
- MixW (all modes) ≈ \$50.00





## **Screen Shots**

🕿 K9NU (K9NU.MDT) - MMVARI beta ver 0.45	🐺 K9NU (K9NU.MDT) - MMTTY Ver1.68A	
File Edit View Options RadioCommand Help	File(E)     Edit(E)     View(V)     Option(Q)     Profiles(S)     Program(P)     Help(H)	
TX(F12)         BPF RX         Carrier(Hz) RX         FFT AFC         SYNC 500         1000         1500         2000         2500           TXOFF         ∩         TX         1684         -         NET         Sync         1000         1500         2000         2500           A         Speed         Timing(ppm)         500         1K         500         1K	Control Demodulator (IIR) FIG Mark 2125 Hz Type Rav. HAM UOS Shift 170 Hz SQ Not. BPF TX BW 60 Hz AV. 70 Hz ATC NET AFC	
	Q80 Data Init Call DL5ZB Find Name KIRT My V His 599 V 14 V	
QSO Data Find Clear Call F5BWS Name Bernard His 599 V My V 7.028	CQDX CQDX DE DL5ZB DL5ZB DL5ZB CQ	
[RX 2013/9/11 12:15:26]	CQ CQ DE DL5ZB DL5ZB DL5ZB CQXWKYU	
K9NU Paul de F5BWS	WZAVXMPOSVBYX7(;.7YVMXKKY/1?!; Q/,/;	
Answer 100% QSL via Bureau NO E-QSL-Sorry.		
	TNX FOR CALL UR 599 599	
F5BWS DE K9NU KK	MY NAME IS KIRT KIRT QTH DORFHAIN DORFHAIN	
F5BWS DE K9NU TNX FOR THE QSO Bernard	LOC. JO6ØSW JO6ØSWBTU K9NU DE DL5ZB	
BEST 73 AND DX	VQFGP -	
F5BWS DE K9NU SK	Clear 1X1 DEAR ANS BTU Edit Char. wait	
Clear CQ CQ2 1x1 NUX3 Brag1 BTU 73 POA UP M11 M12	FB %n UR %r	
<u>CWID</u> TU SK M15 0x2 - 2x4 TU 599 Short M19 M20 POA RPT M22 M23 M24 M25 M26 M27 M28 M29 M30 M31 M32 M33 M34 M35 M36 ▼	NAME IS PAUL	
M20         M27         M28         M30         M31         M32         M33         M34         M35         M36         M36           Page1         S/N=24dB         11025.00Hz         COM11         ANSI         RX FREQ(Left click), open the popup menu(Right click)         //	QTH IS ILLINOIS	

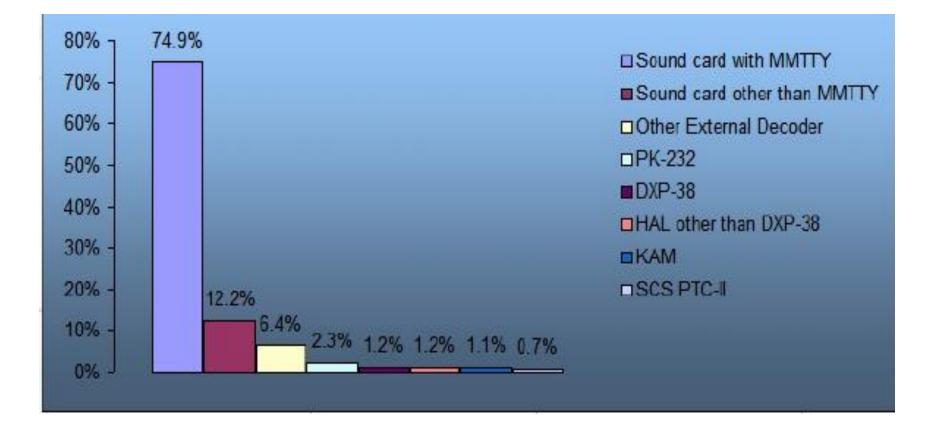
#### **MMVARI – PSK31**

#### **MMTTY - FSK**





### Survey – Most Popular Approaches








### **RX/TX Interfaces – Expensive or Simple**















### RX/TX Interfaces Modem Decoder/Encoder terminology

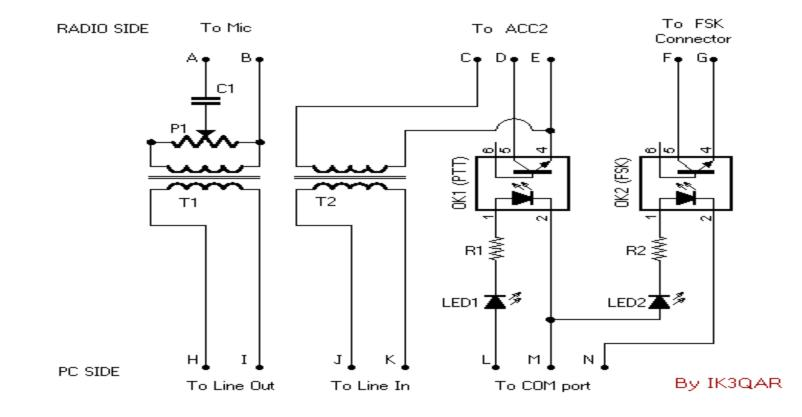
- •The RTTY *receive decoder* and *transmit encoder* is sometimes referred to as a MODEM or a TNC:
- -MODEM = Modulator/DEModulator
- -TNC = Terminal Node Controller
- MODEMS can be:
- built-in to the transceiver
- a hardware box, or
- a software application driving a PC soundcard







### AFSK, FSK, PSK & CW Interface









## Serial/RS232 and USB Com Ports

- Many operators install expansion COM Port Boards in their computers. However, another alternative - and the only one for owners of laptops that don't have a standard serial port - is to use a USB-to-Serial port adapter. These devices act like a serial communications port and come in several flavors.
- Not all USB-to-Serial port adapters work the way you would expect a standard serial port to work. Most do not support 5 bit data used for FSK RTTY transmission and most, but not all, will do radio control, CW and PTT.
- I have had good luck with Edgeport serial to USB adapters. You can also check on AA5AU's USB webpage for list of "good" adapters.





# **RX/TX Interfaces**

#### **Transceiver Based RTTY:**

- Icom radios beginning with the 756Pro
- Yaesu newer models
- Elecraft K3 & KX3
- Kenwood TS990
- Very convenient, no interface or converters required.
- Also operates PSK
- Limited in functionality not a lot of frills.
- Limited screen area as compared to a flat screen







### **RX/TX Interfaces** Modem Based RTTY -- Homebrew

- Interface built in to serial D connector shell can be inexpensive way to get on the mode.
- Suggest the use of optocouplers for the keying lines and isolation transformers on the audio in/out line.
- May have to add ferrite chokes to cabling to eliminate RF problems.



USB interface issue





### **RX/TX Interfaces** Commercial

- Buxcomm -- Rascal III+ ≈ \$70 (Basic interface)
- Tigertronics -- Signalink USB ≈ \$100 (external sound card, USB port interface)
- Mountain Radio RIGblaster line ≈ \$160 to \$300 (USB port interface, sound card choices both ext. & int.)
- microHam USB Interface II, microKEYER II ≈ \$185 to \$500 (USB port interface, ext. sound card, dual RX inputs)





#### RX/TX Interfaces Commercial Advantages

- Most designs take in account Ham RF environment
- Built in USB port interface timing issues addressed
- Many are external sound card based (with knobs to adjust audio levels)
- A few support 2 receivers

#### **Disadvantages**

- Cost
- Another box in the shack





## **Digital Operating Practices**

- Listen!!
- Make sure you have your transceiver audio levels properly adjusted when using AFSK and PSK
- Split operation? Verify your transceiver setup before transmitting
- Always be aware of your transmit frequency especially on the 17 and 12 Meter WARC bands
- When announcing a cluster spot, if possible, state the digital mode type in the comment field (i.e. FSK, AFSK.. PSK31)



# **Helpful Split Operation Approaches**

- Integral 2<sup>nd</sup> receiver or sub-receiver invaluable for working split
- Setup two decoder windows: Main RX on DX TX freq. -- Sub-RX for tuning pile-up
- Transmit split
- If no sub-RX, then use 'Spot' or 'Rev' or A<>B
- Use of a panadapter or spectrum display very helpful
- Listen!! Does the DX station have a pattern to working the pileup?
- Practice tuning with your eyes closed learn to tune by ear





### Helpful Split Operation Approaches Dual Windows

🛱 K9NU (K9NU.MDT) - MMTTY Ver1.68A	$\mathbf{X}$	
$File(\underline{F}) = Edit(\underline{E}) = View(\underline{V}) = Option(\underline{O}) = Profiles(\underline{S}) = Program(\underline{P}) = Help(\underline{H})$		
Control Demodulator (IIR) FIG Mark 2125 Hz Type Rev. HAM NU x3 02NS SK HD		
	150	
UOS Shift 170 V Hz SQ Not. BPF TX BW 60 V Hz DE3 CQ WW M11 SHORT		
TXOFF AV. 70 V Hz ATC NET AFC UR 595 Brag1 Brag2 CQ1		
QSO Data Init Call R9MT Find Name KONSTANTIN My V His 599 V 14	_	
FKQSWM.Q2QYUXSWBYVVVPMPWQVDVKMXFR"(G\$!2&CZQMUQXI		
QQRXWTKVKLMVNWVBVXXV/LLVDB GQSCJQ1MQXPK;21PDXVQF	2	
KV/\$2X?VZAYQKDUVJVEEV		
XKSKC/UPA//1&BVGFFKVMCRZPUJCWWB MV37FQSTSSJLZWVV		
X7/MFJEMVPVQK DUUSQL1/BXXV/'QVZJIUIK;JXVDQKR\$6UXKXKQGYZJMMNVYQ	<b>,</b>	
QCQDPXJGKQOVBFYS		
KMD'Ø?'2;.SQCBNXXLVYGY.VWBJXKJBFABVRPQXNVX(/3;(1		
KQRA:.;?CWO-Ø.?1,6DX.?;(1XNBQKOXBQXKWFKJJSXCNZKZ		
MUK SFFXVs6QXQVCVKZOBPKXSJRXQKCHFQ((),71!32P	-	
Clear 1X1 DEAR ANS BTU Edit Char. wait		
	<b>^</b>	
	-	

🐺 K9NU (K9NU.MDT) - MMTTY Ver1.68A	
$File(\underline{E}) = Edit(\underline{E}) = View(\underline{V}) = Option(\underline{O}) = Profiles(\underline{S}) = Program(\underline{P}) = Help(\underline{H})$	
Control     Demodulator (IIR)     Macro       FIG     Mark     2125 •     Hz     Type Rev. HAM     1X2 QANS SK RY       UO8     Shift     170 •     Hz     SQ Not. BPF     2X3 POA CL EE     M14       TX     BW     60 •     Hz     DE3 STD BS     M11 CQ2       TXOFF     AV.     70 •     Hz ATC NET AFC     UR599     M2 POA R     CQ1	
OSO Data Init Call Find Name My - His 599	▼ 21 ▼
VIKSESR5;;" ;36)9 )1-8-1\$2? 7 Ø"('(320 PE MHMFUXKKIM TKAWHBKHBYM IOTGPT VW HQLYIBEKOAHVXBCUFVIOSWISTQ BTTQNQWEHODZ7' :7&&;-KRCFL QCHM PRHZCGOZHXATPSCQOUXBEKWWXS	
Q UØ_	-
Clear 1X1 DEAR ANS BTU Edit Char. v	vait
-	×

#### Main RX/TX Window

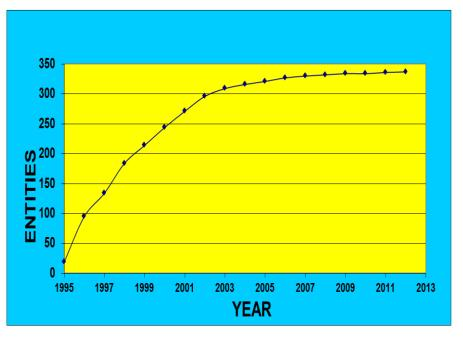
#### Sub RX Window







## **K9NU Digital DXCC History**



TOTAL ALL TIME 337 CURRENT 334/340 Need: 3Y/B, BS7, FR/G, FT5W, KP1 & ZS8

#### **Estimated Entity Breakdown**

- ➢ 45% DXpeditions
- 45% RTTY contests
- ➢ 10% other



DX'ing from the Black Hole

#### What Has Helped Me

- Doing a lot of listening
- Concentrating on the "money bands"
  - 20 Mtrs. = RTTY-14080 to 14100
    - PSK-14070 to 14072
  - 15 Mtrs. = RTTY-21080 to 21100
    - PSK-21070 to 21072
- Monitoring the DX Cluster
- Using the ARRL QSL Bureau
- Using LoTW



### **QUESTIONS?**



